

■ Features

- Long-distance Strain Gauge Measurement
- High Resolution: 16-bit
- Excitation Voltage Output: 0 ~ +10 V
- 50 Hz Event Counter (Digital Input)
- High/Low Alarm (Digital Output)
- 3000 VDC Intra-module Isolation
- Dual Watchdog
- Wide Operating Temperature Range: -25 to +75°C









Introduction .

The "P" version of the I-7016 module is another milestone in the development of the I-7016 series, and is a testament to excellence by the R&D team at ICP DAS. The I-7016P is specifically designed for long-distance strain gauge measurement, and provides 1 Digital Input channel as a 50 $\mbox{\rm Hz}$ event counter and 4 Digital Output channels that can act as high or low alarms. The I-7016P also features 3000 VDC intra-module isolation.

System Specifications _

Model	I-7016P	I-7016PD	
Communication	Communication		
Interface	RS-485		
Bias Resistor	No (Usually supplied by the RS-485 Master. Alternatively, add a tM-SG4 or SG-785.)		
Format	N, 8, 1		
Baud Rate	1200 to 115200 bps		
Protocol	DCON		
Dual Watchdog	Yes, Module (1.6 Seconds), Co	ommunication (Programmable)	
LED Indicators/Display			
System LED Indicator	Yes, 1 as Power/Communicat	ion Indicator	
I/O LED Indicators	-		
7-segment LED Display	-	Yes	
Isolation			
Intra-module Isolation, Field-to-Logic	3000 VDC		
EMS Protection			
ECD (IEC 61000 4.3)	4 kV Contact for each Terminal		
ESD (IEC 61000-4-2)	8 kV Air for Random Point		
EFT (IEC 61000-4-4)	±4 kV for Power Line		
Power			
Reverse Polarity Protection	everse Polarity Protection Yes		
Input Range	+10 ~ +30 VDC		
Consumption	1.3 W		
Mechanical			
Dimensions (L x W x H)	123 mm x 72 mm x 35 mm		
Installation	DIN-Rail or Wall Mounting		
Environment			
Operating Temperature	-25 to +75°C		
Storage Temperature	-40 to +85°C		
Humidity	10 to 95% RH, Non-condensing		

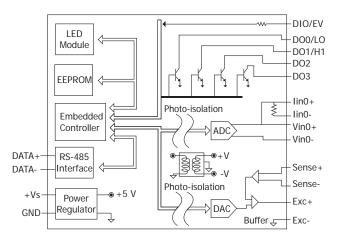
Applications -

- Building Automation
- Machine Automation
- Remote Diagnosis
- Factory Automation • Remote Maintenance
- Testing Equipment

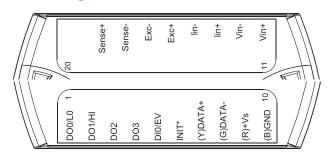
■ I/O Specifications -

Model	I-7016P	I-7016PD
Strain Gauge Input	1 70 101	1701013
Channels	1	
Wiring	6-wire	
Sensor Types	Full-Bridge	
Resolution	16-bit	
Accuracy	±0.05% of FSR	
Sampling Rate	10 Hz	
Input Impedance	20 ΜΩ	
Individual Channel Configuration	-	
Overvoltage Protection	±5 V _{DC}	
Open Wire Detection	-	
Long Distance Measurement	Yes	
Excitation Voltage Output		
Channels	1	
Range	0 ~ +10 V	
Max. Load Current	40 mA	
Resolution	16-bit	
Accuracy	±0.05%	
Power-on Value	Yes	
Digital Input		
Channels	1	
Contact	Dry	
Sink/Source (NPN/PNP)	Source	
ON Voltage Level	Close to GND	
OFF Voltage Level	Open	
Counter (50 Hz, 16-bit)	Yes	
Input Impedance	3 kΩ	
Overvoltage Protection	±30 VDC	
Digital Output		
Channels	4	
Туре	Open Collector	
Sink/Source (NPN/PNP)	Sink	
Load Voltage	+3.5 ~ +50 VDC	
Max. Load Current	30 mA/Channel	
Power-on Value	Yes	
Safe Value	Yes	

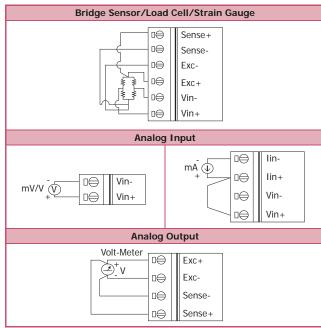
■ Internal I/O Structure _



■ Pin Assignments



Wire Connections ___



Digital Input/ Counter	Readback as 1	Readback as 0	
	+3.5 ~ +50 VDC	OPEN or < +4 VDC	
Sink	TTL.GND DIO/EV (B)GND	□⊕ □□ DIO/EV □⊕ (B)GND	
	+3.5 ~ +50 VDC	OPEN or < +4 VDC	
Source	□ □ □ □ □ □ □ □ □ □ □ □ □ □ □ □ □ □ □	DIO/EV (B)GND	

Output Type	ON State Readback as 1	OFF State Readback as 0
Resistance Load	+	+ DOX - X DB (B)GND
Inductance Load	+ BOX (B)GND	+ □ DOx □ (B)GND

Ordering Information _

I-7016P CR	1-channel Strain Gauge Input Module using the DCON Protocol (6-wire) (Blue Cover) (RoHS)	
I-7016PD CR	I-7016P with 7-segment LED Display (6-wire) (Blue Cover) (RoHS)	

Accessories -

tM-7520U CR	RS-232 to RS-485 Converter (RoHS)
tM-7561 CR	USB to RS-485 Converter (RoHS)
tM-SG4 CR	RS-485 Bias and Termination Resistor Module (RoHS)

9	I-7514U CR	4-channel RS-485 Hub (RoHS)
	SG-770 CR	7-channel Differential or 14-channel Single-ended Surge Protector (RoHS)
	SG-3000 Series	Signal Conditioning Modules for Thermocouple, RTD, DC Voltage, DC Current and Power Input Transformers