

■ Features

- I-7063A(D)
 - □ 8 Digital Input channels and 3 AC SSR Output channels
- I-7065A(D)
- 4 Digital Input channels and 5 AC SSR Output channels
- Form A AC Solid State Relay Output
- No Arcing, No Bounce, and No Switching Noise
- Sink- and Source-type for Digital Input
- Digital Input Channels can be used as 16-bit Counters
- Configurable Power-on Value Settings
- Configurable Safe Value Settings
- Dual Watchdog
- Wide Operating Temperature Range: -25 ~ +75°C









Introduction

The I-7063A module provides 8 digital input channels and 3 AC SSR(Solid State Relay) output channels, and the I-7065A provides 4 digital input channels and 5 AC SSR output channels. All digital input channels can be used as 16-bit counters. In addition, the digital input channels can be selected either as sink- or source-type via wire connections. In comparison to electromechanical relays, SSR technology provides a faster response time and greater electrical endurance. The integration of AC SSR technology also eliminates potential for arcing, bounce, and switching noise. The I-7063AD provides 11 LED indicators and the I-7065AD provides 9 LED indicators that can be used to monitor the status of the digital input and SSR output. There are also options for configuring power-on and safe values. 4 kV ESD protection and 3750 VDC intra-module isolation are also provided to enhance noise protection capabilities in industrial environments.

System Specifications.

Model	I-7063A	I-7063AD	I-7065A	I-7065AD
Communication				
Interface	RS-485			
Format	(N, 8, 1), (N, 8, 2), (E, 8, 1), (O, 8, 1)			
Baud Rate	1200 ~ 115200 bps			
Protocol	DCON			
Dual Watchdog	Yes, Module (1.6 Seconds), Communication (Programmable)			
LED Indicators/Display				
System LED Indicator	Yes, 1 LED as	Power/Commu	nication Indicat	or
I/O LED Indicators	-	Yes, 11 LEDs as Digital Input/Relay Output Indicators	-	Yes, 9 LEDs as Digital Input/Relay Output Indicators
7-Segment LED Display	-			
Isolation				
Intra-module Isolation, Field-to-Logic	3750 VDC			
EMS Protection				
ESD (IEC 61000-4-2)	±4 kV Contact for each Terminal			
L3D (IEC 01000-4-2)	±8 kV Air for Random Point			
EFT (IEC 61000-4-4)	±2 kV for Power Line			
Surge (IEC 61000-4-5)	-			
Power				
Reverse Polarity Protection	Yes			
Input Range	10 ~ 30 VDC			
Consumption	0.5 W	1.0 W	0.6 W	1.0 W
Mechanical				
Dimensions (W x L x H)	72 mm x 123 mm x 35 mm			
Installation	DIN-Rail or Wall Mounting			
Environment				
Operating Temperature	-25 ~ +75°C			
Storage Temperature	-40 ∼ +85°C			
Humidity	10 ~ 95% RH, Non-condensing			

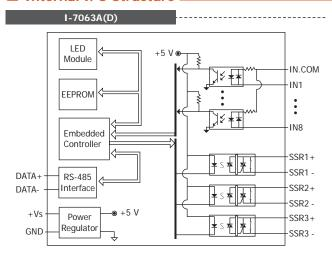
■ Applications

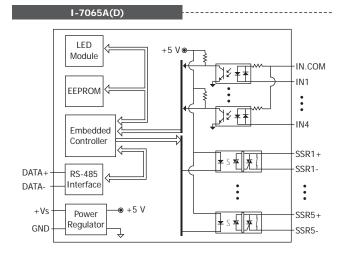
- Building AutomationFactory Automation
- Machine Automation
- Remote Diagnosis
- Remote Maintenance
- Testing Equipment

I/O Specifications -

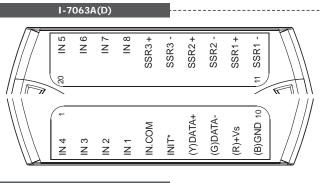
Model		I-7063A	I-7063AD	I-7065A	I-7065AD
AC Solid	State Relay Output				
Channels	Channels			5	
Relay Type	Relay Type		AC-SSR (Form A)		
	Operating Voltage Range	24 ~ 265 VAC			
	Max. Load Current	1 A			
Form A	Leakage Current	1.5 mA			
AC-SSR	Min. Operate Time	1/2 cycle + 1 ms			
	Leakage Current	1/2 cycle +	1 ms		
	Dielectric Strength	2500 V _{DC}			
	Electrical Long Life, No Arcing, No Bounce, No Sv		ounce, No Swi	tching Noise	
Power-on Value		Yes			
Safe Value	Safe Value		Yes		
Digital In	put/Counter				
Channels		8		4	
Туре	Dry Contact	-			
Турс	Wet Contact	Sink/Source			
Wet	On Voltage Level	+1 V _{DC} Max.			
Contact	Off Voltage Level	+4 ~ 30 VDC			
	On Voltage Level	-			
Dry	Off Voltage Level	-			
Contact	Effective Distance for Dry Contact	-			
	Max. Count	65535 (16-l	oit)		
Counters	Max. Input Frequency	100 Hz			
	Min. Pulse Width	5 ms			
Input Imp	Input Impedance		3 kΩ		
Channel-to	Channel-to-Channel Isolation		-		
Overvoltage Protection		±35 V _{DC}			

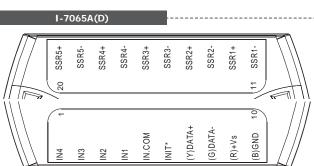
Internal I/O Structure .





Pin Assignments





■ Wire Connections

Digital Input/ Counter	ON State Readback as 1	OFF State Readback as 0	
	OPEN or <1 VDC	+4 ~ +30 VDC	
Sink	X INX 3K To other IN.COM channels	→ INX 3K W To other IN.COM To other channels	
	OPEN or <1 VDC	+4 ~ +30 VDC	
Source	X INX 3K To other IN.COM	- INX 3K - To other IN.COM channels	
Output Type	ON State Readback as 1	OFF State Readback as 0	

Ordering Information -

I-7063A CR	8-channel Isolated Digital Input and 3-channel AC SSR Output Module using the DCON Protocol (Blue Cover) (RoHS)
I-7063AD CR	I-7063A with LED Display (Blue Cover) (ROSH)
I-7065A CR	4-channel Isolated Digital Input and 5-channel AC SSR Output Module using the DCON Protocol (Blue Cover) (RoHS)
I-7065AD CR	I-7065A with LED Display (Blue Cover) (ROSH)

Accessories .

tM-7520U CR	RS-232 to RS-485 Converter (RoHS)
tM-7561 CR	USB to RS-485 Converter (RoHS)
tM-SG4 CR	RS-485 Bias and Termination Resistor Module (RoHS)

SG-770 CR 7-channel Differential or 14-c Single-ended Surge Protector	
SG-3000 Series Signal Conditioning Modules RTD, DC Voltage, DC Current transformers	' '