


11.3. Relay Modules

Models	DN-PR4	RM-104, RM-108, RM-116	RM-204, RM-208, RM-216		
Pictures					
Relay	VE-24H5-K	FINDER - 40.61.7.024.0000	FINDER - 44.52.7.024.0000		
Туре	Power Relay				
Channel	4	RM-104: 4 channels RM-108: 8 channels RM-116: 16 channels	RM-204: 4 channels RM-208: 8 channels RM-216: 16 channels		
Contact	Form C	Form C (SPDT)	Form C (DPDT)		
Operating Voltage Range	250 Vac / 30 Vdc	250 VAC	250 VAC		
Max. Load Current	5 A	16 A	6 A		
Operate Time	10 ms (Typical)	7 ms (Typical)	8 ms (Typical)		
Release Time	5 ms (Typical)	3 ms (Typical)	5 ms (Typical)		
LED Indicator	Yes (for Relay status)				
Mechanical					
Dimensions (W x L x D)	96 mm x 103 mm x 34 mm	RM-104: 79 mm x 87 mm x 63 mm RM-108: 135 mm x 87 mm x 63 mm RM-116: 270 mm x 87 mm x 63 mm	RM-204: 90 mm x 87 mm x 63 mm RM-208: 169 mm x 87 mm x 63 mm RM-216: 327 mm x 87 mm x 63 mm		
Installation	DIN-Rail Mounting				

Models	DN-SSR4	DN-SSR4DC	
Pictures			
Relay	A5P-204U	D3P-054	
Туре	Solid-State Relay		
Channel	4 channels		
Contact	Form A (SPST)		
Operating Voltage Range	250 Vac / 30 Vdc	50 VDC	
Max. Load Current	4 A		
Operate Time	1/2 Cycle + 1ms and below	0.5 ms and below (Resistance load)	
Release Time	1/2 Cycle + 1ms and below	0.5 ms and below (Resistance load)	
LED Indicator	Yes (for Relay status)		
Mechanical			
Dimensions (W x L x D)	101 mm x 77 mm x 66 mm		
Installation	DIN-Rail Mounting		



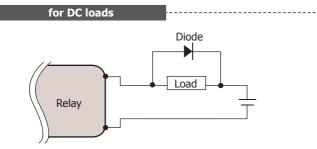
Models	RM-20.22	RM-22.22	RM-38.61	RM-48.61	RM-48.62
Pictures					
Relay	Finder 20.22.9.024.4000	Finder 22.22.9.024.4000	Finder 34.51.7.024.0010	FINDER - 40.61.7.024.0000	FINDER - 44.62.7.024.0000
Туре	Step Relay		Power Relay		
Channel	1				
Contact	Form A (DPST)	Form A (DPST)	Form C (SPDT)	Form C (SPDT)	Form C (SPDT)
Operating Voltage Range	230 VAC	230 VAC	250 VAC	250 VAC	250 VAC
Max. Load Current	16 A	20 A	6 A	16 A	10 A
Operate Time	15 ms	15 ms	5 ms	7 ms	7 ms
Release Time	8 ms	8 ms	3 ms	3 ms	3 ms
LED Indicator	-	•	•		·
Mechanical					
Dimensions (W x L x D)	17.5 mm x 84 mm x 62.7 mm		76.5 mm x 6.5 mm x 89 mm	75 mm x 15.5 mm x 78.5 mm	
Installation	DIN-Rail Mounting				

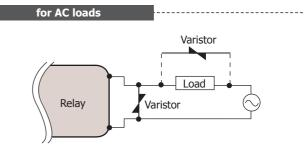
Note1: RM-38.61: 5 pcs in one package RM-48.61: 4 pcs in one package RM-48.62: 4 pcs in one package

Note2: RM-38-093.20 is a 20-way jumper link for RM-38.61

Cardina and a second second

Note3: When inductive loads are connected to the relays, a large counter electromotive force may occur when the relay actuates because of the energy stored in the load. These flyback voltages can severely damage the relay contacts and greatly shorten the relay life. Limit these flyback voltages at your inductive load by installing a flyback diode for DC loads or a metal oxide varistor for AC loads.





Varistor Selection

Operating Voltage	Varistor Voltage	Max. Peak Current	
$100 \sim 120 \text{ V}_{AC}$	240 ~ 270 V _{AC}	> 1000 A	
200 ~ 240 V _{AC}	440 ~ 470 V _{AC}	> 1000 A	