#### tGW-700 Series







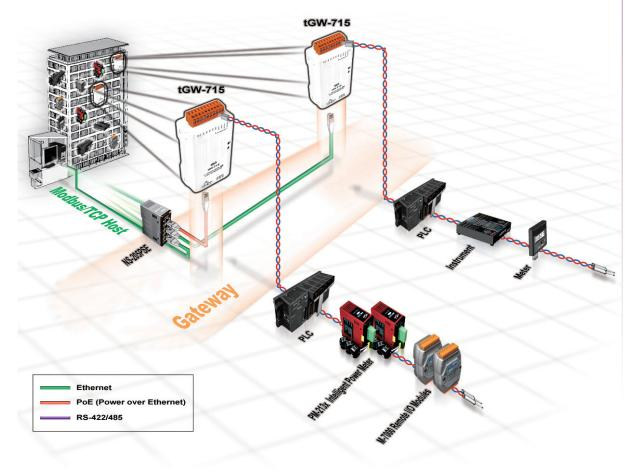
### Features **>>>**

- Supports Modbus TCP/UDP master and slave
- Supports Modbus RTU/ASCII master and slave
- Max. TCP connections (masters) per serial port: 32 (tGW-71x), 16 (tGW-72x) or 10 (tGW-73x)
- Read-cache ensures faster Modbus TCP/UDP response
- Supports UDP responder for device discovery (UDP Search)
- Static IP or DHCP network configuration
- Easy firmware update via the Ethernet (BOOTP, TFTP)
- Tiny Web server for serial and network configuration (HTTP)
- Redundant power inputs: PoE and DC jack

- 10/100 Base-TX Ethernet, RJ-45 x 1 (Auto-negotiating, auto MDI/MDIX, LED Indicators)
- Allows automatic RS-485 direction control
- = 2500 V $_{\rm DC}$  isolation and +/-4 kV ESD protection for i versions
- Male DB-9 or terminal block connector for easy wiring
- Tiny form-factor and low power consumption
- RoHS compliant & no Halogen
- Cost-effective Modbus Gateway

### - ( Introduction

Modbus has become a de facto standard industrial communication protocol, and is now the most commonly available means of connecting industrial electronic devices. Modbus allows for communication between many devices connected to the same RS-485 network, for example, a system that measures temperature and humidity and communicates the results to a computer. Modbus is often used to connect a supervisory computer with a remote terminal unit (RTU) in supervisory control and data acquisition (SCADA) systems.





The tGW-700 module is a Modbus gateway that enables a Modbus TCP/UDP host to communicate with serial Modbus RTU/ASCII devices through an Ethernet network, and eliminates the cable length limitation of legacy serial communication devices. The module can be used to create a pair-connection application (as well as serial-bridge or serial-tunnel application), and can then route data over TCP/IP between two serial Modbus RTU/ASCII devices, which is useful when connecting mainframe computers, servers or other serial devices that use Modbus RTU/ASCII protocols and do not themselves have Ethernet capability.

The maximum number of TCP connections for each serial port is up to 32 for tGW-71x, 16 for tGW-72x and 10 for tGW-73x. This allows multiple masters accessing slave devices on the same serial port. The new read-cache function is used to store previous requests and responses in the memory buffer of the tGW-700 module. When other HMI/SCADA master controllers send the same requests to the same RTU slave device, the cached response is returned immediately. This feature dramatically reduces the loading on the serial port communication, ensures faster TCP responses, and improves the stability of the entire system.

The tGW-700 module supports the DHCP client function, which allows it to easily obtain the necessary TCP/ IP configuration information from a DHCP server, and minimizes configuration errors caused by manual setting. The module also contains a UDP responder that transmits its IP address information in response to a UDP search from the eSearch utility, making local management more efficient.

The tGW-700 module features a powerful 32-bit MCU to enable efficient handling of network traffic, and also has a built-in web server that provides an intuitive web management interface that allows users to modify the configuration of the module, including the DHCP/Static IP, the gateway/mask settings and the serial port settings.



The module contains a dual watchdog, including a CPU watchdog (for hardware functions) and a host watchdog (for software functions). The CPU watchdog automatically resets the CPU if the built-in firmware is operating abnormally, while the host watchdog automatically resets the CPU if there is no communication between the module and the host (PC or PLC) for a predefined period of time (system timeout). The dual watchdog is an important feature that ensures the module operates continuously, even in harsh environments.

Ethernet

Cache Manager

Cache Data

tGW-700

🖌 🄁 Go

00-0D-E0-80-00-04

10000

Copyright © 2009 ICP DAS Co., Ltd. All rights reserved.

Gateway

Serial Ports

net Exp

NON-S

Status & Configuration

Current port settings:

Port S

Model Name: tGW-715

🕞 - 🖹 📓 🚯 🔎 Search 🌟 Favorites 🚱 🔗 🍓 🚍 🍇

Home | Port1 | Network Setting | Change Password | Logout

Tiny Gateway (tGW-700)

v1.0.3 [Mar.24, 2010]

115200

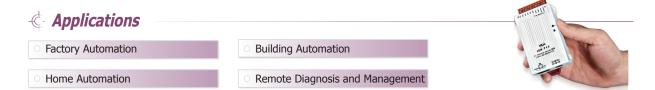
10.1.120.15

DFF

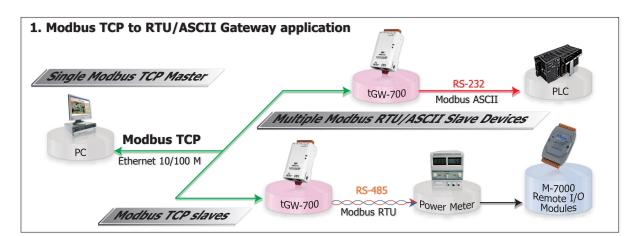
The tGW-700 module offers true IEEE 802.3af-compliant (classification, Class 1) Power over Ethernet (PoE) functionality using a standard category 5 Ethernet cable to receive power from a PoE switch such as the NS-205PSE. If there is no PoE switch on site, the module will also accept power input from a DC adapter. The tGW-700 module is designed for ultra-low power consumption, reducing hidden costs from increasing fuel and electricity prices, especially when you have a large number of modules installed. Reducing the amount of electricity consumed by choosing energyefficient equipment can have a positive impact on maintaining a green environment.

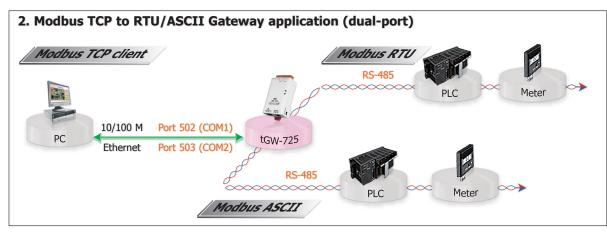
Based on an amazing tiny form-factor, the tGW-700 achieves maximum space savings that allows it to be easily installed anywhere, even directly embedded into a machine. It also supports automatic RS-485 direction control when sending and receiving data, thereby improving the stability of the RS-485 communication.

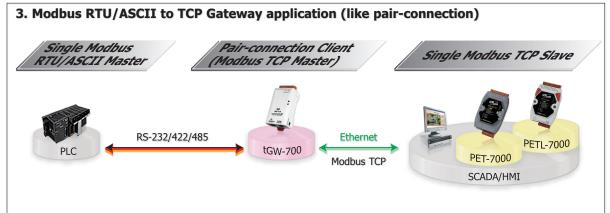
Comparison Table	Ethernet	Programmable	Virtual COM	Virtual I/O	DHCP	Web Configuration	UDP Search	Modbus Gateway	Multi-client
tGW-700 Series	10/100 M, PoE	-	-	-	Yes	Yes	Yes	Yes	Yes
PPDS-700-MTCP Series	10/100 M, PoE	Yes	Yes	Yes	Yes	Yes	Yes	Yes	Yes

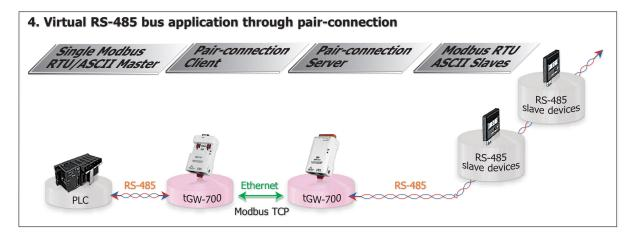


5 7 Seri











# - System Specifications

Models	tDS-712 tDS-712i tGW-712 tGW-712i	tDSM-712	tDS-722 tDS-722i tGW-722 tGW-722i tSH-722 tSH-722i	tDS-732 tDS-732i tGW-732 tGW-732i tSH-732 tSH-732i	tDS-715 tDS-715i tGW-715 tGW-715i	tDS-725 tDS-725i tGW-725 tGW-725i tSH-725 tSH-725i	tDS-735 tDS-735i tGW-735 tGW-735i tSH-735 tSH-735i	tDS-718 tDS-718i tGW-718 tGW-718i	tDS-724 tDS-724i tGW-724 tGW-724i tSH-724 tSH-724i	tDS-734 tDS-734i tGW-734 tGW-734i tSH-734 tSH-734i	
System											
CPU	32-bit MCU	32-bit MCU									
Communication Interface											
Ethernet	10/100 Base-TX, 8-pin RJ-45 x 1, (Auto-negotiating, Auto-MDI/MDIX, LED indicator) PoE (IEEE 802.3af, Class 1)										
COM1	5-wire RS-232		5-wire RS-232	3-wire RS-232	2-wire RS-485 4-wire RS-422	2-wire _ RS-485	2-wire RS-485	3-wire RS-232 2-wire RS-485 4-wire RS-422	2-wire _ RS-485	2-wire RS-485	
COM2	-		5-wire RS-232	3-wire RS-232	-	2-wire RS-485	2-wire RS-485	-	5-wire RS-232	3-wire RS-232	
COM3	-		-	3-wire RS-232	-	-	2-wire RS-485	-	-	3-wire RS-232	
Self-Tuner	<ul> <li>Yes, automatic RS-485 direction control</li> </ul>										
Isolation	2500 VDC (for i version)										
ESD Protection		+/-4 kV (for i version)									
COM Port Capability (16C5	-										
Baud Rate	115200 bps	115200 bps Max.									
Data Bit	5, 6, 7, 8	5, 6, 7, 8									
Parity	None, Odd,	None, Odd, Even, Mark, Space									
Stop Bit	1, 2										
Power											
Power Input		IEEE 802.3af, Class 1 for PoE; +12 $\sim$ 48 V <sub>DC</sub> for DC Jack									
Power Consumption	0.07 A @ 2	0.07 A @ 24 V <sub>DC</sub>									
Mechanical											
Connector	Male DB-9 x 1     10-pin Removable Terminal Block x 1										
Dimensions (W x H x D)	52 mm x 95 mm x 27 mm (tDS/tGW-712: 52 mm x 90 mm x 27 mm) (tDSM-712: 75 mm x 83 mm x 24 mm)										
Installation	DIN-Rail mounting										
Case	Metal for tDSM-712; Plastic for others.										
Environment											
Operating Temperature	-25 °C ~ +	-25 °C ~ +75 °C									
Storage Temperature	-30 °C ~ +	-30 °C ~ +80 °C									
Humidity	10 ~ 90% RH, non-condensing										

## -¢- Pin Assignments

		tDS-722(i)/tGW-722(i)/tSH-722(i)		tDS-732(i)/tGW-732(i)/tSH-732(i)			tDS-735(i)/tGW-735(i)/tSH-735(i)			tDS-718(i)/tGW-718(i)					
				10	F.G.		10	F.G.		10	F.G.		10	F.G.	
	COM2		09	CTS2	COM3	09	GND	COM3	09	GND		09	N/A		
			08	RTS2		08	RxD3		08	D3-	RS-232	08	GND		
			07	RxD2		07	TxD3		07	D3+		07	RxD1		
Þ			•		06	TxD2		06	GND		06	GND		06	TxD1
			ICPCON	COM1	05	GND	COM2	05	RxD2	COMZ	05	D2-	RS-485/ RS-422	05	GND
					04	CTS1		04	TxD2		04	D2+		04	RxD1-
F 📑			03		RTS1	COM1	03	GND	COM1	03	GND	03		RxD1+	
					02		RxD1	02		RxD1	02	D1-		02	TxD1-/D1-
		/			01		TxD1	01		TxD1	01	D1+		01	TxD1+/D1+
tDS-712(i)/tDSM-712/tGW-712(i)		tDS-715(i)/tGW-715(i)		tDS-725(i)/tGW-725(i)/tSH-725(i)			tDS-724(i)/tGW-724(i)/tSH-724(i)			tDS-734(i)/tGW-734(i)/tSH-734(i)					
	09	N/A			10	F.G.		10	F.G.		10	F.G.		10	F.G.
	08	CTS1			09	N/A		09	N/A		09	N/A		09	GND
	07 RTS1			08	N/A		08	N/A		08	CTS2	COM3	08	RxD3	
COMI	06	N/A			07	N/A		07	N/A		07	RTS2		07	TxD3
COM1 (Male	05	GND			06	N/A	COM2	06	GND	COM2	06	GND	COM2	06	GND
(Inale DB-9)	03			RS-485/ RS-422	05	GND		05	D2-		05	RxD2		05	RxD2
223)	• •	N/A			04	RxD1-		04	D2+		04	TxD2		04	TxD2
	03	TxD1			03	RxD1+	COM1	03	GND	COM1 02	03	GND	COM1	03	GND
	02	RxD1			02	TxD1-/D1-		02	D1-		02	D1-		02	D1-
	01	N/A			01	TxD1+/D1+		01	D1+		01	D1+		01	D1+
			_												

Non-Isolated	Isolated	Serial Device Server: Includes one CA-002 cable.
tDS-712 CR	tDS-712i CR Available soon	Tiny Device Server with PoE and 1 RS-232 Port (RoHS)
tDS-722 CR	tDS-722i CR <b>Available soon</b>	Tiny Device Server with PoE and 2 RS-232 Ports (RoHS)
tDS-732 CR	tDS-732i CR <b>Available soon</b>	Tiny Device Server with PoE and 3 RS-232 Ports (RoHS)
tDS-715 CR	tDS-715i CR	Tiny Device Server with PoE and 1 RS-422/485 Port (RoHS)
tDS-725 CR	tDS-725i CR <b>Available soon</b>	Tiny Device Server with PoE and 2 RS-485 Ports (RoHS)
tDS-735 CR	tDS-735i CR <i>Available soon</i>	Tiny Device Server with PoE and 3 RS-485 Ports (RoHS)
tDS-718 CR	tDS-718i CR <b>Available soon</b>	Tiny Device Server with PoE and 1 RS-232/422/485 Port (RoHS)
tDS-724 CR	tDS-724i CR Available soon	Tiny Device Server with PoE, 1 RS-485 and 1 RS-232 Ports (RoHS)
tDS-734 CR	tDS-734i CR <b>Available soon</b>	Tiny Device Server with PoE, 1 RS-485 and 2 RS-232 Ports (RoHS)
tDSM-712 CR NEW	-	TTiny Device Server with PoE and 1 RS-232 Port (Metal case, RoHS)
Non-Isolated	Isolated	Modbus/TCP to RTU/ASCII Gateway: Includes one CA-002 cable.
tGW-712 CR	tGW-712i CR <b>Available soon</b>	Tiny Modbus/TCP to RTU/ASCII Gateway with PoE and 1 RS-232 Port (RoHS)
tGW-722 CR	tGW-722i CR <b>Available soon</b>	Tiny Modbus/TCP to RTU/ASCII Gateway with PoE and 2 RS-232 Ports (RoHS)
tGW-732 CR	tGW-732i CR <b>Available soon</b>	Tiny Modbus/TCP to RTU/ASCII Gateway with PoE and 3 RS-232 Ports (RoHS)
tGW-715 CR	tGW-715i CR	Tiny Modbus/TCP to RTU/ASCII Gateway with PoE and 1 RS-422/485 (RoHS)
tGW-725 CR	tGW-725i CR <b>Available soon</b>	Tiny Modbus/TCP to RTU/ASCII Gateway with PoE and 2 RS-485 Ports (RoHS)
tGW-735 CR	tGW-735i CR <b>Available soon</b>	Tiny Modbus/TCP to RTU/ASCII Gateway with PoE and 3 RS-485 Ports (RoHS)
tGW-718 CR	tGW-718i CR <b>Available soon</b>	Tiny Modbus/TCP to RTU/ASCII Gateway with PoE and 1 RS-232/422/485 Port (RoHS)
tGW-724 CR	tGW-724i CR <b>Anailable soon</b>	Tiny Modbus/TCP to RTU/ASCII Gateway with PoE, 1 RS-485 and 1 RS-232 Ports (RoHS)
tGW-734 CR	tGW-734i CR <b>Anailable soon</b>	Tiny Modbus/TCP to RTU/ASCII Gateway with PoE, 1 RS-485 and 2 RS-232 Ports (RoHS)
Non-Isolated	Isolated	Serial Port Sharer: Includes one CA-002 cable.
tSH-722 CR	tSH-722i CR <b>Available soon</b>	Tiny Serial Port Sharer with PoE and 2 RS-232 Ports (RoHS)
tSH-732 CR	tSH-732i CR Anailable soon	Tiny Serial Port Sharer with PoE and 3 RS-232 Ports (RoHS)
tSH-725 CR	tSH-725i CR <i>Available soon</i>	Tiny Serial Port Sharer with PoE and 2 RS-485 Ports (RoHS)
tSH-735 CR	tSH-735i CR <b>Anailable soon</b>	Tiny Serial Port Sharer with PoE and 3 RS-485 Ports (RoHS)
tSH-724 CR	tSH-724i CR Available soon	Tiny Serial Port Sharer with PoE, 1 RS-485 and 1 RS-232 Ports (RoHS)
tSH-734 CR	tSH-734i CR Anailable soon	Tiny Serial Port Sharer with PoE, 1 RS-485 and 2 RS-232 Ports (RoHS)

## - Ordering Information





Website: http://www.icpdas.co