3-7 Tiny Serial-to-Ethernet Device Server & Modbus Gateway

tDS-700 Series

Tiny Serial-to-Ethernet Device Server













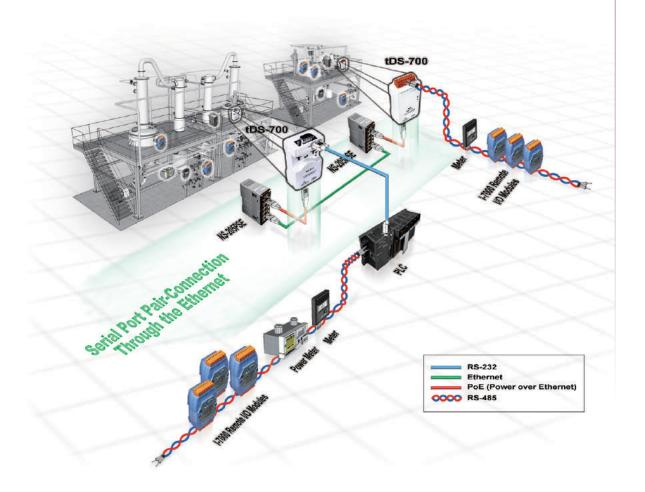
Features >>>>

- Incorporates any RS-232/422/485 serial device in Ethernet
- Application Modes: Virtual COM, TCP Server, TCP Client
- Virtual COM for 32/64-bit Windows XP/2003/2012/7/8/10
- Data Packing Modes: Length, Delimiter, timeout, Char-
- Supports pair-connection (serial-bridge, serial-tunnel) applications
- Supports UDP responder for device discovery (UDP Search)
- Static IP or DHCP network configuration
- Easy firmware update via the Ethernet (BOOTP, TFTP)
- Tiny Web server for serial and network configuration (HTTP) Cost-effective device servers

- Contains a 32-bit MCU that efficiently handles network traffic
- 10/100 Base-TX Ethernet, RJ-45 x 1 (Auto-negotiating, auto MDI/MDIX, LED Indicators)
- Redundant power inputs: PoE and DC jack
- Allows automatic RS-485 direction control
- 2500 V_{DC} isolation and +/-4 kV ESD protection for i versions
- tDSM-712 is the tDS-712 with Metal Case
- Male DB-9 or terminal block connector for easy wiring
- Tiny form-factor and low power consumption
- RoHS compliant & no Halogen

Introduction

The tDS-700 is a series of Serial-to-Ethernet device servers designed to add Ethernet and Internet connectivity to any RS-232 and RS-422/485 device, and to eliminate the cable length limitation of legacy serial communication. By using the VxComm Driver/Utility, the built-in COM port of the tDS-700 series can be virtualized to a standard PC COM port in Windows. Therefore, users can transparently access or monitor serial devices over the Internet/Ethernet without software modification.



The VxComm Driver/Utility supports the most popular operating system in the world, including 32-bit and 64-bit Windows 10/8/7/Vista/2008/2003/XP. The virtual COM works transparently and is protocol independent, enabling perfect integration with your current central computer. The utility provides an easy configuration interface that can be used to quickly create and map virtual COM ports to one or several tDS-700 modules. In addition, the utility contains a built-in terminal program, so users can send/receive command/data via the terminal program for easy testing.

The tDS-700 device servers can be used to create a pair-connection application (as well as serial-bridge or serial-tunnel), and can then route data over TCP/IP between two serial devices, which is useful when connecting mainframe computers, servers or other serial devices that do not themselves have Ethernet capability. By virtue of its protocol independence and flexibility, the tDS-700 meets the demands of virtually any network-enabled application.

DHCP minimizes configuration errors caused by manual IP address configuration, such as address conflicts caused by the assignment of an IP address to more than one computer or device at the same time. The tDS-700 supports the DHCP client function, which allows the tDS-700 to easily obtain the necessary TCP/IP configuration information from a DHCP server. The tDS-700 also contains a UDP responder that transmits its IP address information in response to a UDP search from the VxComm Utility, making local management more efficient.

The tDS-700 features a powerful 32-bit MCU to enable efficient handling of network traffic. It also has a built-in web server that provides an intuitive web management interface to allow users to modify the settings of the module, including DHCP/Static IP, gateway/mask and serial ports.

Based on an amazing tiny form-factor, the tDS-700 achieves the maximum space savings that allows it to be easily installed anywhere, even directly attached to a serial device or embedded into a machine.

The tDS-700 series also contains a built-in CPU watchdog, which automatically resets the CPU if the built-in firmware is



operating abnormally, or if there is no communication between the tDS-700 and the host for a predefined period of time (system timeout). This is an important feature that ensures the tDS-700 operates continuously, even in harsh environments.

100	P		Configure Server			c	onligu	re Port	
VxComm	PDS	m Serve -752 (10 732 (10.		Port I/O Port I Port 2 Port 3	ort I/O Reserved ort 1 COM9 ort 2 COM10		Baudrate NA Dynamic Dynamic Dynamic		
X Remove Server	i								
	Name	Alias	IP Address	Sub-net Ma	sk Gat	cway	MAC	Adéress	DHCP
X Remove Server	Name TDS-712 tDS-735	Alias Tiny Tiny	IP Address 10.0.053 192.168,255,1	Sub-net Ma 255.255.25 265.255.0.0	5.0 10.	cway 3.8.254 .168.0.1	00:0	Address d:e0:80:02:02 d:e0:80:00:17	DHCP ON OFF

Tiny Device S	ierver – Mozill	a Firefox							
9 - C X	△ → ★	https//10.0.8.33/	⊘ - (41-)						
Victoria	u u	Tiny Device Server	0 +						
DAS	CONTRACTOR	vice Server (tDS-7	CASE AND	nge Password Logout					
tatus & Co	onfiguratio	n							
	ModelNarse	IDS-735	100	At as Name	Tiny				
	noveme Version	v1.0.6 [Jul.14, 2010]		MAC Address 00-00-88-88-00-17					
		10.0.8.33		TCP Communis Prot 10000					
		OFF	110	System Timeous	300				
			10000	Natural Vistalian County					
urrent port s	ettings:								
	Port Settings	Fort 1	- 2	Fot2	Pot3	- 5			
	Fauld Rafe (fills)	115200		115200	115200				
	Data Sizo (bes)	9		8	8				
	Party	None		None None					
	Stop Bits (bets)	1							
	Flow Control	None		None	PADRE				
	e Sonal Soltings	Enable		Enable	Enable				
		0		0					

Comparison Table	tDS-700 Series	PDS-700 Series	
Ethernet	10/100 M, PoE	10/100 M	
Programmable	-	Yes	
Virtual COM	Yes	Yes	
Virtual I/O	_	Yes	
DHCP	Yes	Yes	
Web Configuration	Yes	Yes	
UDP Search	Yes	Yes	
Multi-client	_	Yes	
Remarks	Cost-effective	-	

The tDS-700 offers true IEEE 802.3af-compliant (classification, Class 1) Power over Ethernet (PoE) functionality using a standard category 5 Ethernet cable to receive power from a PoE switch such as the NS-205PSE. If there is no PoE switch on site, the tDS-700 will also accept power input from a DC adapter. The tDS-700 is designed for ultra-low power consumption, reducing hidden costs from increasing fuel and electricity prices, especially when you have a huge amount of device servers installed. Reducing the amount of electricity consumed by choosing energy-efficient equipment can have a positive impact on maintaining a green environment.

The tDS-712 is equipped with a male DB-9 connector, while other models are equipped with a removable terminal block connector to allow easy wiring, and also supports automatic RS-485 direction control when sending and receiving data.

The tDS-700 has the same basic Serial-to-Ethernet gateway and virtual COM functions as the PDS-700 series, as shown in the above comparison table. Note: For multiple TCP connections on the same serial port, use PDS-700 instead.

Applications

Factory Automation

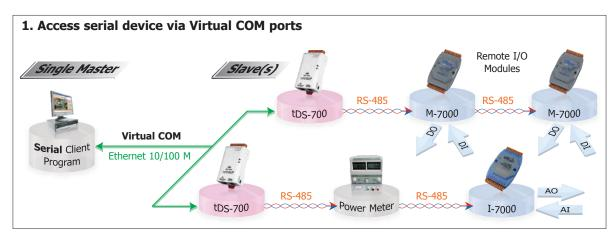
Home Automation

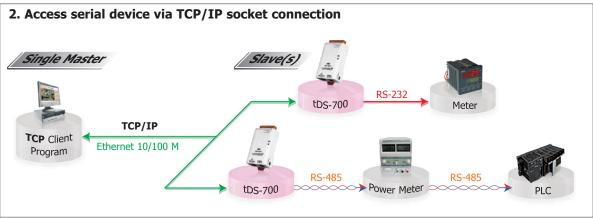
Building Automation

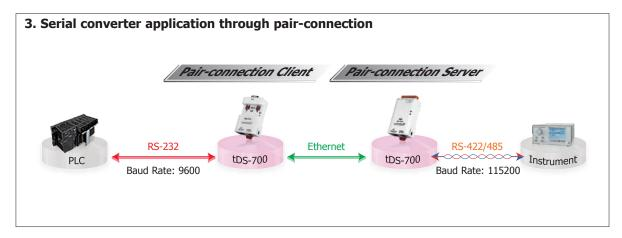
Remote Diagnosis and Management

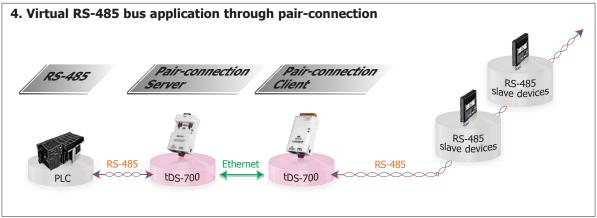












tGW-700 Series

Tiny Modbus/TCP to RTU/ASCII Gateway













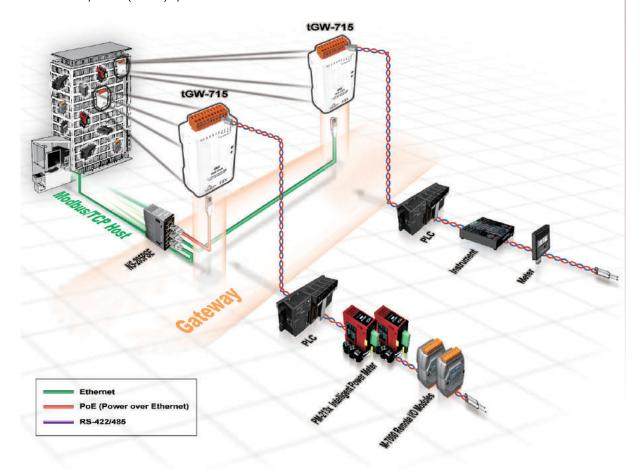
Features >>>>

- Supports Modbus TCP/UDP master and slave
- Supports Modbus RTU/ASCII master and slave
- Max. TCP connections (masters) per serial port: 32 (tGW-71x), 16 (tGW-72x) or 10 (tGW-73x)
- Read-cache ensures faster Modbus TCP/UDP response
- Supports UDP responder for device discovery (UDP Search)
- Static IP or DHCP network configuration
- Easy firmware update via the Ethernet (BOOTP, TFTP)
- Tiny Web server for serial and network configuration (HTTP)
- Redundant power inputs: PoE and DC jack

- 10/100 Base-TX Ethernet, RJ-45 x 1 (Auto-negotiating, auto MDI/MDIX, LED Indicators)
- Allows automatic RS-485 direction control
- \blacksquare 2500 V_{DC} isolation and +/-4 kV ESD protection for i
- Male DB-9 or terminal block connector for easy wiring
- Tiny form-factor and low power consumption
- RoHS compliant & no Halogen
- Cost-effective Modbus Gateway

Introduction

Modbus has become a de facto standard industrial communication protocol, and is now the most commonly available means of connecting industrial electronic devices. Modbus allows for communication between many devices connected to the same RS-485 network, for example, a system that measures temperature and humidity and communicates the results to a computer. Modbus is often used to connect a supervisory computer with a remote terminal unit (RTU) in supervisory control and data acquisition (SCADA) systems.

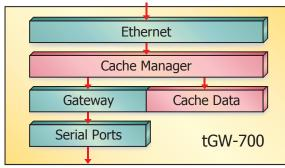


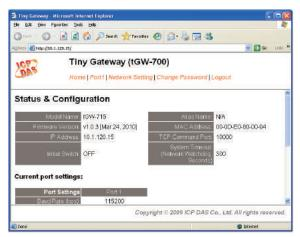
The tGW-700 module is a Modbus gateway that enables a Modbus TCP/UDP host to communicate with serial Modbus RTU/ASCII devices through an Ethernet network, and eliminates the cable length limitation of legacy serial communication devices. The module can be used to create a pair-connection application (as well as serialbridge or serial-tunnel application), and can then route data over TCP/IP between two serial Modbus RTU/ASCII devices. which is useful when connecting mainframe computers, servers or other serial devices that use Modbus RTU/ASCII protocols and do not themselves have Ethernet capability.

The maximum number of TCP connections for each serial port is up to 32 for tGW-71x, 16 for tGW-72x and 10 for tGW-73x. This allows multiple masters accessing slave devices on the same serial port. The new read-cache function is used to store previous requests and responses in the memory buffer of the tGW-700 module. When other HMI/SCADA master controllers send the same requests to the same RTU slave device, the cached response is returned immediately. This feature dramatically reduces the loading on the serial port communication, ensures faster TCP responses, and improves the stability of the entire system.

The tGW-700 module supports the DHCP client function, which allows it to easily obtain the necessary TCP/ IP configuration information from a DHCP server, and minimizes configuration errors caused by manual setting. The module also contains a UDP responder that transmits its IP address information in response to a UDP search from the eSearch utility, making local management more efficient.

The tGW-700 module features a powerful 32-bit MCU to enable efficient handling of network traffic, and also has a built-in web server that provides an intuitive web management interface that allows users to modify the configuration of the module, including the DHCP/Static IP, the gateway/mask settings and the serial port settings.







The module contains a dual watchdog, including a CPU watchdog (for hardware functions) and a host watchdog (for software functions). The CPU watchdog automatically resets the CPU if the built-in firmware is operating abnormally, while the host watchdog automatically resets the CPU if there is no communication between the module and the host (PC or PLC) for a predefined period of time (system timeout). The dual watchdog is an important feature that ensures the module operates continuously, even in harsh environments.

The tGW-700 module offers true IEEE 802.3af-compliant (classification, Class 1) Power over Ethernet (PoE) functionality using a standard category 5 Ethernet cable to receive power from a PoE switch such as the NS-205PSE. If there is no PoE switch on site, the module will also accept power input from a DC adapter. The tGW-700 module is designed for ultra-low power consumption, reducing hidden costs from increasing fuel and electricity prices, especially when you have a large number of modules installed. Reducing the amount of electricity consumed by choosing energyefficient equipment can have a positive impact on maintaining a green environment.

Based on an amazing tiny form-factor, the tGW-700 achieves maximum space savings that allows it to be easily installed anywhere, even directly embedded into a machine. It also supports automatic RS-485 direction control when sending and receiving data, thereby improving the stability of the RS-485 communication.

Comparison Table	Ethernet	Programmable	Virtual COM	Virtual I/O	DHCP	Web Configuration	UDP Search	Modbus Gateway	Multi-client
tGW-700 Series	10/100 M, PoE	-	-	_	Yes	Yes	Yes	Yes	Yes
PPDS-700-MTCP Series	10/100 M, PoE	Yes	Yes	Yes	Yes	Yes	Yes	Yes	Yes

Applications

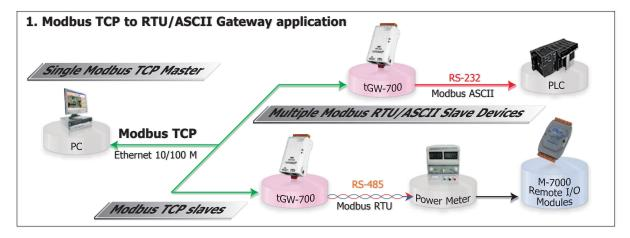
Factory Automation

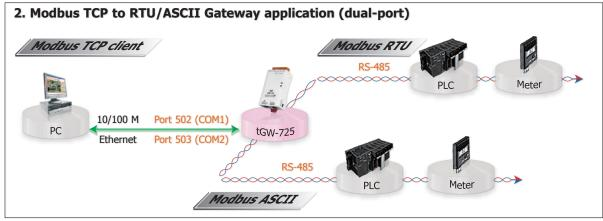
Building Automation

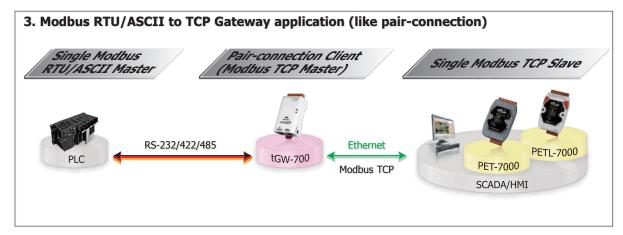
Home Automation

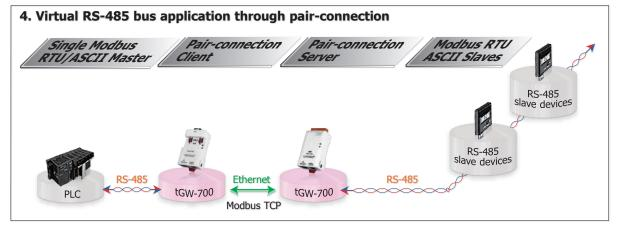
Remote Diagnosis and Management















tSH-700 Series

Tiny Serial Port Sharer













Features >>>>

- Supports baud rate conversion application
- Supports two masters sharing one slave port
- Read-cache ensures faster response
- Redundant power inputs: PoE and DC jack
- Tiny form-factor and low power consumption
- Supports Modbus RTU/ASCII protocol conversion
- Raw data mode for most query-response protocols
- Built-in web server for easy configuration (HTTP)
- Allows automatic RS-485 direction control
- 2500 $V_{\tiny DC}$ isolation and +/-4 kV ESD protection for i versions

Introduction

Following the success of the original tGW-700/tDS-700 modules, ICP DAS has continued to develop new functions for these products in order to provide increased support for a greater number of applications. The tGW-700 modules are Modbus TCP-to-Serial gateway, while the tSH-700 modules are Serial Port Sharers working as Serial-to-Serial converters. The tSH-700 module provides a number of functions, including "Baud Rate Conversion", "Modbus RTU/ASCII Conversion" and "Two Masters Share One Slave". The built-in web server provides easy configuration interface, and no console commands are required.

• Baud Rate Conversion:

This function allows a single master device to communicate with slave devices using different baud rates and data formats. Most query-response protocols (half-duplex), e.g. DCON, are supported in the raw data mode. Full-duplex communication should also work when the data size is smaller than the built-in 512 bytes buffer on each serial port.



• Modbus RTU/ASCII Conversion:

This function allows a single Modbus RTU/ASCII master device to communicate with Modbus RTU/ ASCII slave devices using different protocols, baud rates and data formats.



· Two Masters Share One Slave:

This function allows two master devices connected to different serial ports to share slave devices. The queries from the masters are queued in the tSH-700 module and then processed one-by-one. Modbus mode can be used to convert the Modbus RTU/ASCII protocols, while raw data mode can be used for DCON or other query-response protocols. Different baud rates and data formats can also be used on the different serial ports.

tSH-700 note I/O Modeles (Sla Raw data communication

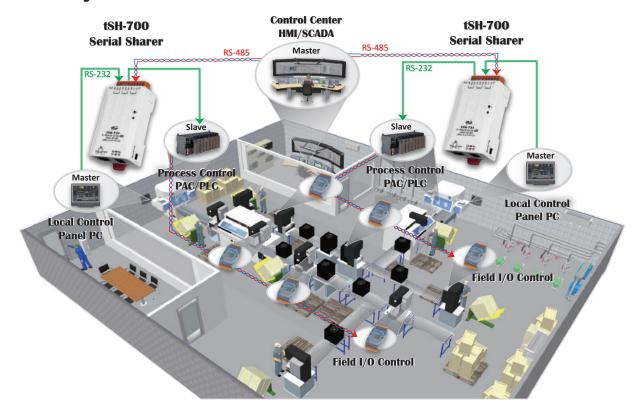
• Read-Cache Function:

The built-in read-cache function is used to store previous requests and responses of the Modbus messages in the memory buffer of the tSH-700 module. When other HMI/SCADA master controllers requiring the same information from the same salve RTU device, the cached response is returned immediately. This feature dramatically reduces the loading on the slave serial port communication, ensures faster responses to the master, and improves the stability of the entire system.

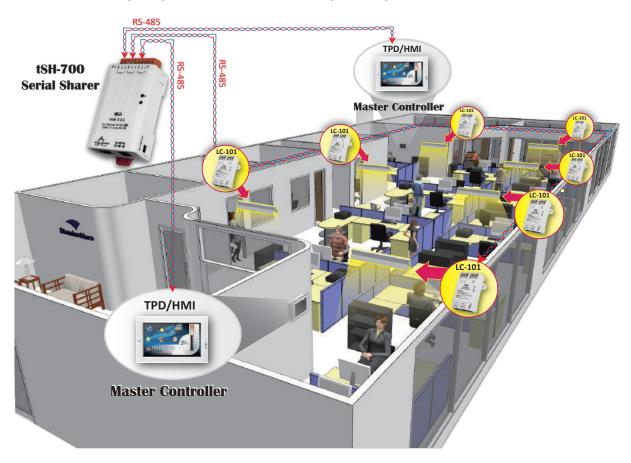


Applications

Accessing a Process Controller from Local Panel and Control Center



Control Office Lightings from Two HMI Devices (Masters) in Different Places

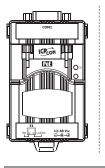


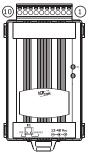


System Specifications

7												
Models	tDS-712 tDS-712i tGW-712 tGW-712i	tDSM-712	tDS-722 tDS-722i tGW-722 tGW-722i tSH-722 tSH-722i	tDS-732 tDS-732i tGW-732 tGW-732i tSH-732	tDS-715 tDS-715i tGW-715 tGW-715i	tDS-725 tDS-725i tGW-725 tGW-725i tSH-725 tSH-725i	tDS-735 tDS-735i tGW-735 tGW-735i tSH-735 tSH-735i	tDS-718 tDS-718i tGW-718 tGW-718i	tDS-724 tDS-724i tGW-724 tGW-724i tSH-724 tSH-724i	tDS-734 tDS-734i tGW-734 tGW-734i tSH-734 tSH-734i		
System												
CPU	32-bit MCU	32-bit MCU										
Communication Interface	_											
Ethernet	10/100 Bas	e-TX, 8-pin R	J-45 x 1, (Au	uto-negotiatin	ng, Auto-MDI	/MDIX, LED i	ndicator) PoE	(IEEE 802.3a	af, Class 1)			
COM1	5-wire RS-232		5-wire RS-232	3-wire RS-232	2-wire RS-485 4-wire RS-422	2-wire RS-485	2-wire RS-485	3-wire RS-232 2-wire RS-485 4-wire RS-422	2-wire RS-485	2-wire RS-485		
COM2		_	5-wire	3-wire	_	2-wire	2-wire	_	5-wire	3-wire		
COM3			RS-232 -	RS-232 3-wire RS-232	_	RS-485 –	2-wire RS-485	_	RS-232 –	RS-232 3-wire RS-232		
Self-Tuner			_	NJ-ZJZ	Yes, automatic RS-485 direction contr			rol		113-232		
Isolation	2500 VDC	(for i versi	on)		1							
ESD Protection		or i version										
COM Port Capability (16C5	50 or compat	ible UART)	<u> </u>									
Baud Rate	115200 bps	Max.										
Data Bit	5, 6, 7, 8											
Parity	None, Odd,	Even, Mark,	even, Mark, Space									
Stop Bit	1, 2											
Power												
Power Input	IEEE 802.3	af, Class 1 fo	r PoE; +12 ^	48 V _{DC} for D	C Jack							
Power Consumption	0.07 A @ 2	4 V _{DC}										
Mechanical												
Connector	Male DB-9	κ 1	10-pin Ren	novable Termi	inal Block x 1							
Dimensions (W x H x D)	52 mm x 95	5 mm x 27 m	m (tDS/tGW	-712: 52 mm	x 90 mm x 2	7 mm) (tDSM	1-712: 75 mm	n x 83 mm x	24 mm)			
Installation	DIN-Rail mo	ounting							-			
Case	Metal for tD	SM-712; Pla	stic for other	S.								
Environment												
Operating Temperature	-25 °C ~ +	75 °C										
Storage Temperature	-30 °C ~ +	80 °C										
Humidity	10 ~ 90% I	RH, non-cond	densina									

Pin Assignments





tDS-722(i)/tGW-722(i)/tSH-722(i)		tDS-732(i)/tGW-732(i)/tSH-732(i)		tDS-735(i)	tDS-735(i)/tGW-735(i)/tSH-735(i)			tDS-718(i)/tGW-718(i)			
	10	F.G.		10	F.G.		10	F.G.		10	F.G.
	09	CTS2		09	GND	СОМЗ	09	GND		09	N/A
COM2	80	RTS2	COM3	80	RxD3		80	D3-		80	GND
	07	RxD2		07	TxD3		07	D3+	RS-232	07	RxD1
	06	TxD2		06	GND		06	GND		06	TxD1
	05	GND	COM2	05	RxD2	COM2	05	D2-		05	GND
	04	CTS1		04	TxD2		04	D2+	DC 40F/	04	RxD1-
COM1	03	RTS1		03	GND		03	GND	RS-485/ RS-422	03	RxD1+
	02	RxD1	COM1	02	RxD1	COM1	02	D1-	10 122	02	TxD1-/D1-
	01	TxD1		01	TxD1		01	D1+		01	TxD1+/D1+

tDS-712(i)/tDS	M-712/tGW-712(i)
	09	N/A
	80	CTS1
	07	RTS1
COM1	06	N/A
(Male	05	GND
DB-9)	04	N/A
	03	TxD1
	02	RxD1
	01	N/A

tDS-7	715(i`)/tGW-715(i)	tDS-725(i)/tGW-725(i)/tSH-725(i)		tDS-724(i)/tGW-724(i)/tSH-724(i)			tDS-734(i)/tGW-734(i)/tSH-734(i)			
			(10	(). ()		10	F.G.	(10	().
	09	N/A		09	N/A		09	N/A		09	GND
	08	N/A		08	N/A		08	CTS2	COM3	08	RxD3
	07	N/A		07	N/A		07	RTS2		07	TxD3
	06	N/A		06	GND	COM2	06	GND		06	GND
	05	GND	COM2	05	D2-		05	RxD2	COM2	05	RxD2
DC 40F/	04	RxD1-		04	D2+		04	TxD2		04	TxD2
RS-485/ RS-422	03	RxD1+		03	GND		03	GND		03	GND
10 122	02	TxD1-/D1-	COM1	02	D1-	COM1	02	D1-	COM1	02	D1-
	01	TxD1+/D1+		01	D1+		01	D1+		01	D1+

Constraint Contraction

Non-Isolated	Isolated	Serial Device Server: Includes one CA-002 cable.
tDS-712 CR	tDS-712i CR Available soon	Tiny Device Server with PoE and 1 RS-232 Port (RoHS)
tDS-722 CR	tDS-722i CR Apailable soon	Tiny Device Server with PoE and 2 RS-232 Ports (RoHS)
tDS-732 CR	tDS-732i CR Available soon	Tiny Device Server with PoE and 3 RS-232 Ports (RoHS)
tDS-715 CR	tDS-715i CR	Tiny Device Server with PoE and 1 RS-422/485 Port (RoHS)
tDS-725 CR	tDS-725i CR Available soon	Tiny Device Server with PoE and 2 RS-485 Ports (RoHS)
tDS-735 CR	tDS-735i CR Available soon	Tiny Device Server with PoE and 3 RS-485 Ports (RoHS)
tDS-718 CR	tDS-718i CR Available soon	Tiny Device Server with PoE and 1 RS-232/422/485 Port (RoHS)
tDS-724 CR	tDS-724i CR Available soon	Tiny Device Server with PoE, 1 RS-485 and 1 RS-232 Ports (RoHS)
tDS-734 CR	tDS-734i CR Available soon	Tiny Device Server with PoE, 1 RS-485 and 2 RS-232 Ports (RoHS)
tDSM-712 CR NEW	-	TTiny Device Server with PoE and 1 RS-232 Port (Metal case, RoHS)
Non-Isolated	Isolated	Modbus/TCP to RTU/ASCII Gateway: Includes one CA-002 cable.
tGW-712 CR	tGW-712i CR Available soon	Tiny Modbus/TCP to RTU/ASCII Gateway with PoE and 1 RS-232 Port (RoHS)
tGW-722 CR	tGW-722i CR <i>Available soon</i>	Tiny Modbus/TCP to RTU/ASCII Gateway with PoE and 2 RS-232 Ports (RoHS)
tGW-732 CR	tGW-732i CR Available soon	Tiny Modbus/TCP to RTU/ASCII Gateway with PoE and 3 RS-232 Ports (RoHS)
tGW-715 CR	tGW-715i CR	Tiny Modbus/TCP to RTU/ASCII Gateway with PoE and 1 RS-422/485 (RoHS)
tGW-725 CR	tGW-725i CR Available soon	Tiny Modbus/TCP to RTU/ASCII Gateway with PoE and 2 RS-485 Ports (RoHS)
tGW-735 CR	tGW-735i CR Available soon	Tiny Modbus/TCP to RTU/ASCII Gateway with PoE and 3 RS-485 Ports (RoHS)
tGW-718 CR	tGW-718i CR Available soon	Tiny Modbus/TCP to RTU/ASCII Gateway with PoE and 1 RS-232/422/485 Port (RoHS)
tGW-724 CR	tGW-724i CR Available soon	Tiny Modbus/TCP to RTU/ASCII Gateway with PoE, 1 RS-485 and 1 RS-232 Ports (RoHS)
tGW-734 CR	tGW-734i CR Available soon	Tiny Modbus/TCP to RTU/ASCII Gateway with PoE, 1 RS-485 and 2 RS-232 Ports (RoHS)
Non-Isolated	Isolated	Serial Port Sharer: Includes one CA-002 cable.
tSH-722 CR	tSH-722i CR Available soon	Tiny Serial Port Sharer with PoE and 2 RS-232 Ports (RoHS)
tSH-732 CR	tSH-732i CR Available soon	Tiny Serial Port Sharer with PoE and 3 RS-232 Ports (RoHS)
tSH-725 CR	tSH-725i CR Available soon	Tiny Serial Port Sharer with PoE and 2 RS-485 Ports (RoHS)
tSH-735 CR	tSH-735i CR Available soon	Tiny Serial Port Sharer with PoE and 3 RS-485 Ports (RoHS)
tSH-724 CR	tSH-724i CR Available soon	Tiny Serial Port Sharer with PoE, 1 RS-485 and 1 RS-232 Ports (RoHS)
tSH-734 CR	tSH-734i CR Available soon	Tiny Serial Port Sharer with PoE, 1 RS-485 and 2 RS-232 Ports (RoHS)



Accessories

CA-002

DC connector to 2-wire power cable, 0.3 M



Male DB-9 to Female DB-9 Cable, 1.5 m

CA-0910F

Female DB-9 to Female DB-9 Cable, 1.0 m

CA-0910N

DB-9 Female-Female 3-wire Null Modem Cable, 1M

CA-PC09F

DB-9 Female Connector with Plastic Cover



FRA05-S12-SU CR

12V/0.58A (max.) Power Supply (RoHS, for tDS/ tGW-700)



DIN-KA52F CR

24V/1.04A, 25 W Power Supply with DIN-Rail Mounting (RoHS, for NS-205 and NS-205PSE-



DIN-KA52F-48 CR

48V/0.52A, 25 W Power Supply with DIN-Rail Mounting (RoHS, for NS-205PSE)



NS-205PSE CR

Unmanaged Ethernet Switch with 4 PoE Ports and 1 RJ-45 Uplink (RoHS)

