

# **CAN Series Products**

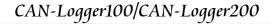
### CAN Bus Data Logger Device

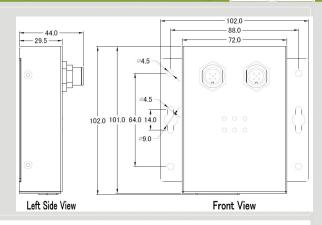












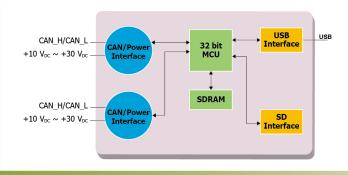
#### **Dimensions**

The CAN-Logger series devices (CAN-Logger100 / CAN-Logger200) are high-performance intelligent CAN bus data logger device with one/two CAN port that can help to make data collection and to process on a CAN bus network easier and quicker. The powerful CPU of the CAN-Logger devices provide the accurately time-stamp for each CAN message and supports storage media like SD or SDHC type flash for saving these CAN messages that is useful to analysis and diagnostic the CAN Bus network. In order to enhance the portability of the CAN-Logger device, this module is powered by the USB interface or M12 connectors of CAN bus interface.

#### **Features**

- Full compatible with the ISO 11898-2 standard
- Supports CAN bus acceptance filter configuration
- Max. CAN data flow for a single channel is 15000 fps
- Programmable CAN bus baud rate from 10 kbps ~ 1Mbps
- USB 2.0 High Speed Compatibility
- Supports 4 to 32 GB SDHC type flash for saving CAN messages
- Built-in jumper for the 120  $\Omega$  terminal resistor of the CAN side
- Power by the USB port or CAN port
- 3 kV galvanic and 2500 Vrms photocoupler isolation for the CAN port
- Provides a configuration utility that can be used to transmit/receive CAN messages

#### **Block Diagram**

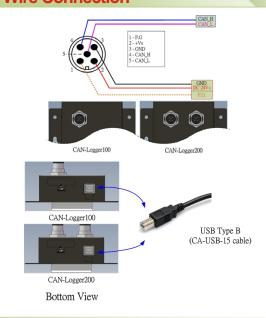


# **Pin Assignments**



Pin No	Name	Description
1	F.G.	Frame Ground.
2	+Vs	Voltage Source Input. +10VDC ~ +30VDC
3	GND	Power Ground.
4	CAN_H	CAN_High, signal line of CAN port.
5	CAN L	CAN Low, signal line of CAN port.

#### **Wire Connection**







## Hardware Specifications

Module Name	CAN-Logger100	CAN-Logger200		
CAN Interface				
Transceiver	NXP TJA1042			
Channel Number	1	2		
Connector	5-Pin male M12 x 1 (Pin 1: F.G., Pin 2: +Vs, Pin 3: GND, Pin 4: CAN_H Pin 5: CAN_L)	5-Pin male M12 x 2 (Pin 1: F.G., Pin 2: +Vs, Pin 3: GND, Pin 4: CAN_H Pin 5: CAN_L)		
Transmission Speed (bps)	10 k, 20 k, 50 k, 100 k, 125 k, 250 k, 500 k, 800 k, 1 M and user-defined baud rate			
Specification	ISO-11898-2, CAN 2.0A and CAN 2.0B			
USB Interface				
Connector	USB Type B x 1			
Compatibility	USB 2.0 High Speed			
Data Logger Capability				
Storage Media	SDHC type flash – support 4 to 32 GB			
Recording Format	Binary			
Time Stamp	10 us			
Configuration	Utility tool			
Trigger	Log continuously	Log continuously		
LED				
Round LED	Power, MS, SD, CAN1, CAN2, CAN_ST LEDs	Power, MS, SD, CAN_Rx, CAN_Tx, CAN_ST LEDs		
Power				
Power supply	USB power or CAN bus power (Unregulated $+10 \sim +30 \text{ V}_{DC}$ ) delivery			
Protection	Power reverse polarity protection, Over-voltage brown-out protection			
Power Consumption 0.1 @ 24V <sub>DC</sub>				
Mechanism				
Installation	DIN-Rail			
Casing	Metal			
Dimensions 102.0 mm x 102.0 mm x 44.0 mm (W x L x H)		L x H)		
Environment				
Operating Temperature	-25 ~ 75 ℃			
Storage Temperature	-30 ~ 80 ℃			
Humidity	10 ~ 90% RH, non-condensing			

### Application





## Ordering Information

CAN-Logger100 CR	1-port CAN Bus Data Logger device (RoHS)
CAN-Logger200 CR	2-port CAN Bus Data Logger device (RoHS)